# 1) SIG-EXT-06-2017-01 (Telnet functionality is enabled by default) -- CVE-2017-10721

Introduction			

Recently it was discovered as a part of the research on IoT devices in the most recent firmware for Shekar Endoscope that the device has Telnet functionality enabled by default. This device acts as an Endoscope camera that allows its users to use it in various industrial systems and settings, car garages, and also in some cases in the medical clinics to get access to areas that are difficult for a human being to reach. Any breach of this system can allow an attacker to get access to video feed and pictures viewed by that user and might allow them to get a foot hold in air gapped networks especially in case of nation critical infrastructure/industries.

Advisory			
	 	 	-
Overview			
	 	 	_

Synopsys Software Integrity Group staff discovered as a part of the research on IoT devices in the most recent firmware for Shekar Endoscope that the device has Telnet functionality enabled by default. This device acts as an Endoscope camera that allows its users to use it in various industrial systems and settings, car garages, and also in some cases in the medical clinics to get access to areas that are difficult for a human being to reach. Any breach of this system can allow an attacker to get access to video feed and pictures viewed by that user and might allow them to get a foot hold in air gapped networks especially in case of nation critical infrastructure/industries.

#### **High Severity Rating**

Using CVSS3, it has vector CVSS:3.0/AV:N/AC:H/PR:N/UI:N/S:U/C:H/I:H/A:H/E:F/RL:U/RC:C/CR:H/IR:H/AR:H/MAV:N/MAC: H/MPR:N/MUI:N/MS:U/MC:H/MI:H/MA:H

#### **Base Metrics**

- Access Vector (AV): Network (N):
- Attack Complexity (AC): High (Hs):
- Privileges Required (PR): None (N):
- User Interaction (UI): None (N):
- Scope (S): Unchanged (U):
- Confidentiality Impact (C): High (H)
- Integrity Impact (I): High (H)

- Availability Impact (A): High (H)
- Resulting base score: 8.1 (High)

# **Temporal Metrics**

- Exploit Code Maturity: Functional (F)
- Remediation Level (RL): Unavailable (U).
- Report Confidence (RC): Confirmed (C).
- Resulting temporal score: 8.1 (High).

#### **Environmental Metrics**

- Confidentiality Requirement (CR): High (H)
- Integrity Requirement (IR): High (H)
- Availability Requirement (AR): High (H)
- Resulting environmental score: 8.6 (High).

The final score is thus 8.1 (High).

#### **Vulnerable Versions**

-----

All versions of Shekar endoscope camera up to the latest firmware contain the vulnerability. Also in addition since the devices share similar code, based on just static firmware analysis, it seems that other devices manufactured by the same manufacturer up to the latest version should be vulnerable as well.

#### **Steps to Reproduce**

\_\_\_\_\_\_

- 1) Connect to the device's wifi SSID PLX\_Camera
- 2) Now using putty or similar software connect to the device's telnet port at 192.168.10.123:23
- 3) Observe that the telnet port is enabled by default



**Vulnerability Description** 

**Exploitation** 

Recently it was discovered as a part of the research on IoT devices in the most recent firmware for Shekar Endoscope that the device has Telnet functionality enabled by default. This device acts as an Endoscope camera that allows its users to use it in various industrial systems and settings, car garages, and also in some cases in the medical clinics to get access to areas that are difficult for a human being to reach. Any breach of this system can allow an attacker to get access to video feed and pictures viewed by that user and might allow them to get a foot hold in air gapped networks especially in case of nation critical infrastructure/industries.

All an attacker has to do is connect to the camera's default SSID with default credentials and be able to either brute force the Telnet username/password. In case of this device, the credentials are based on developer's name which can be identified by doing a little research about the device online. They are of the form "first name of developer"/"first name of developer first name of developer" which are fairly easy to brute force if you create the right kind of wordlist.							
Vulnerability discovery							
The vulnerability was discovered simply by performing a NMAP scan of the device.  Contact							
Direct questions to Mandar Satam Sr. Sec Researcher Synopsys SIG, <a href="mailto:satam@synopsys.com">satam@synopsys.com</a> Remediation							
The identified issue can be resolved by changing the default SSSID and password for the Wifi							

device as there is no provision of disabling the Telnet port at this point in the firmware.

# 2) SIG-EXT-06-2017-02 (Default Wifi credentials same for every device) -- CVE-2017-10719

Introduction			

Recently it was discovered as a part of the research on IoT devices in the most recent firmware for Shekar Endoscope that the device has default Wifi credentials that are exactly the same for every device. This device acts as an Endoscope camera that allows its users to use it in various industrial systems and settings, car garages, and also in some cases in the medical clinics to get access to areas that are difficult for a human being to reach. Any breach of this system can allow an attacker to get access to video feed and pictures viewed by that user and might allow them to get a foot hold in air gapped networks especially in case of nation critical infrastructure/industries.

Advisory		
Overview		

Synopsys Software Integrity Group staff discovered as a part of the research on IoT devices in the most recent firmware for Shekar Endoscope that the device has default Wifi credentials that are exactly the same for every device. This device acts as an Endoscope camera that allows its users to use it in various industrial systems and settings, car garages, and also in some cases in the medical clinics to get access to areas that are difficult for a human being to reach. Any breach of this system can allow an attacker to get access to video feed and pictures viewed by that user and might allow them to get a foot hold in air gapped networks especially in case of nation critical infrastructure/industries.

# **Critical Severity Rating**

Using CVSS3, it has vector CVSS:3.0/AV:N/AC:L/PR:N/UI:N/S:U/C:H/I:H/A:H/E:H/RL:U/RC:C/CR:H/IR:H/AR:H/MAV:N/MAC:L/MPR:N/MUI:N/MS:U/MC:H/MI:H/MA:H

#### **Base Metrics**

- Access Vector (AV): Network (N):
- Attack Complexity (AC): Low (L):
- Privileges Required (PR): None (N):
- User Interaction (UI): None (N):
- Scope (S): Unchanged (U):
- Confidentiality Impact (C): High (H)

- Integrity Impact (I): High (H)
- Availability Impact (A): High (H)
- Resulting base score: 9.8 (High)

# **Temporal Metrics**

- Exploit Code Maturity: Functional (F)
- Remediation Level (RL): Unavailable (U).
- Report Confidence (RC): Confirmed (C).
- Resulting temporal score: 9.8 (High).

#### **Environmental Metrics**

- Confidentiality Requirement (CR): High (H)
- Integrity Requirement (IR): High (H)
- Availability Requirement (AR): High (H)
- Resulting environmental score: 9.8 (High).

The final score is thus 9.8 (Critical).

vuinerable	versions			

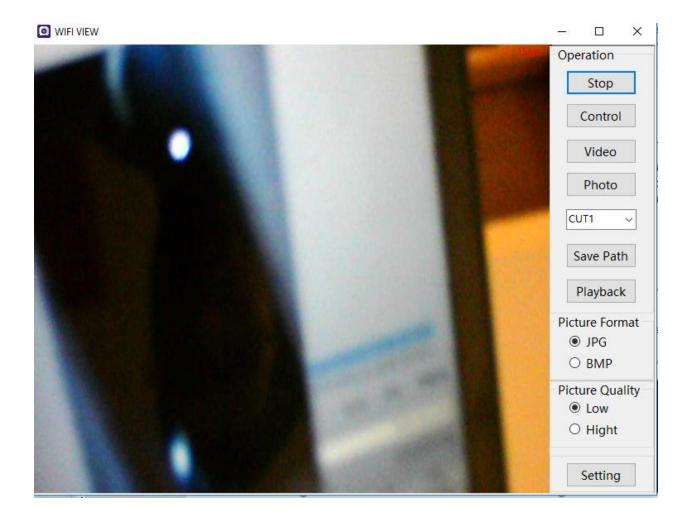
-----

All versions of Shekar endoscope camera up to the latest firmware contain the vulnerability. Also in addition since the devices share similar code, based on just static firmware analysis, it seems that other devices manufactured by the same manufacturer up to the latest version should be vulnerable as well.

#### **Steps to Reproduce**

\_\_\_\_\_

- 1) Connect to the device's wifi SSID PLX\_Camera:12345678
- 2) Now using the mobile or desktop application you can observe the same video feed as the user can observe



# **Vulnerability Description**

\_\_\_\_\_

Recently it was discovered as a part of the research on IoT devices in the most recent firmware for Shekar Endoscope that the device has default Wifi credentials that are exactly the same for every device. This device acts as an Endoscope camera that allows its users to use it in various industrial systems and settings, car garages, and also in some cases in the medical clinics to get access to areas that are difficult for a human being to reach. Any breach of this system can allow an attacker to get access to video feed and pictures viewed by that user and might allow them to get a foot hold in air gapped networks especially in case of nation critical infrastructure/industries.

Exploitation
All an attacker has to do is connect to the camera's default SSID with default credentials and use the default Android, iOS or Desktop application provided by the same manufacturer to observe the video feed.
Vulnerability discovery
The vulnerability was discovered simply by manual security assessment of the devices.  Contact
Direct questions to Mandar Satam Sr. Sec Researcher Synopsys SIG, <a href="mailto:satam@synopsys.com">satam@synopsys.com</a> <a href="mailto:Remediation">Remediation</a>
The identified issue can be resolved by changing the default SSSID and setting a strong password

for the new WIFI SSID.

# 3) SIG-EXT-06-2017-03 (An attacker can change Wifi password without any additional authentication) -- CVE-2017-10718

Introduction			

Recently it was discovered as a part of the research on IoT devices in the most recent firmware for Shekar Endoscope that any malicious user connecting to the device can change the default SSID and password there by denying the owner an access to his/her own device.to the device, an attacker can change the default SSID and password there by denying the user an access to his/her own device. This device acts as an Endoscope camera that allows its users to use it in various industrial systems and settings, car garages, and also in some cases in the medical clinics to get access to areas that are difficult for a human being to reach. Any breach of this system can allow an attacker to get access to video feed and pictures viewed by that user and might allow them to get a foot hold in air gapped networks especially in case of nation critical infrastructure/industries.

Advisory	
Overview	

Synopsys Software Integrity Group staff discovered as a part of the research on IoT devices in the most recent firmware for Shekar Endoscope any malicious user connecting to the device can change the default SSID and password there by denying the owner an access to his/her own device. This device acts as an Endoscope camera that allows its users to use it in various industrial systems and settings, car garages, and also in some cases in the medical clinics to get access to areas that are difficult for a human being to reach. Any breach of this system can allow an attacker to get access to video feed and pictures viewed by that user and might allow them to get a foot hold in air gapped networks especially in case of nation critical infrastructure/industries.

#### **Medium Severity Rating**

Using CVSS3, it has vector CVSS:3.0/AV:N/AC:H/PR:N/UI:N/S:U/C:L/I:L/A:H/E:H/RL:U/RC:C/CR:L/IR:L/AR:H/MAV:N/MAC:H/MPR:N/MUI:N/MS:U/MC:L/MI:L/MA:H

#### **Base Metrics**

- Access Vector (AV): Network (N):
- Attack Complexity (AC): High (H):
- Privileges Required (PR): None (N):
- User Interaction (UI): None (N):

- Scope (S): Unchanged (U):
- Confidentiality Impact (C): Low (L)
- Integrity Impact (I): Low (L)
- Availability Impact (A): High (H)
- Resulting base score: 7.0 (Med)

# **Temporal Metrics**

- Exploit Code Maturity: Functional (F)
- Remediation Level (RL): Unavailable (U).
- Report Confidence (RC): Confirmed (C).
- Resulting temporal score: 7.0 (Med).

#### **Environmental Metrics**

- Confidentiality Requirement (CR): Low (L)
- Integrity Requirement (IR): Low (L)
- Availability Requirement (AR): High (H)
- Resulting environmental score: 9.8 (High).

The final score is thus 7.9 (Med)s.

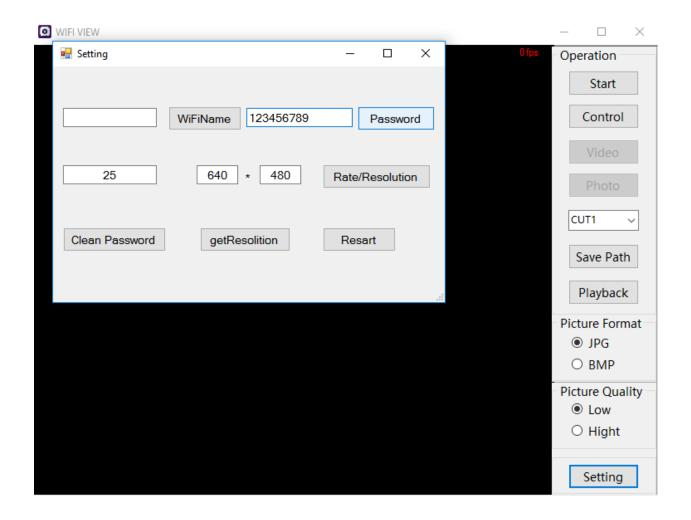
#### **Vulnerable Versions**

All versions of Shekar endoscope camera up to the latest firmware contain the vulnerability. Also in addition since the devices share similar code, based on just static firmware analysis, it seems that other devices manufactured by the same manufacturer up to the latest version should be vulnerable as well.

# **Steps to Reproduce**

\_\_\_\_\_\_

- 1) Connect to the device's wifi SSID PLX\_Camera:12345678 using Desktop application
- 2) Now click the setting button and add a new password and click password button to change the default Wifi password of the device



# **Vulnerability Description**

\_\_\_\_\_

Recently it was discovered as a part of the research on IoT devices in the most recent firmware for Shekar Endoscope that any malicious user connecting to the device can change the default SSID and password there by denying the owner an access to his/her own device.to the device, an attacker can change the default SSID and password there by denying the user an access to his/her own device. This device acts as an Endoscope camera that allows its users to use it in various industrial systems and settings, car garages, and also in some cases in the medical clinics to get access to areas that are difficult for a human being to reach. Any breach of this system can allow an attacker to get access to video feed and pictures viewed by that user and might allow them to get a foot hold in air gapped networks especially in case of nation critical infrastructure/industries.

Exploitation
All an attacker has to do is connect to the camera's SSID with the credentials and use the default Android, iOS or Desktop application provided by the same manufacturer to change the credentials and restart the device. This will result in a DOS attack for the owner of the device.
Vulnerability discovery
The vulnerability was discovered simply by manual security assessment of the devices.  Contact
Direct questions to Mandar Satam Sr. Sec Researcher Synopsys SIG, <a href="mailto:satam@synopsys.com">satam@synopsys.com</a> Remediation
The identified issue can be resolved by changing the default SSSID and setting a strong password

for the new WIFI SSID.

# 4) SIG-EXT-06-2017-04 (Memory corruption in SetWifiName in device leads to code execution) --CVE-2017-10723

Introduction			

Recently it was discovered as a part of the research on IoT devices in the most recent firmware for Shekar Endoscope that an attacker connected to the device WIFI SSID can exploit memory corruption issue and execute remote code on the device. This device acts as an Endoscope camera that allows its users to use it in various industrial systems and settings, car garages, and also in some cases in the medical clinics to get access to areas that are difficult for a human being to reach. Any breach of this system can allow an attacker to get access to video feed and pictures viewed by that user and might allow them to get a foot hold in air gapped networks especially in case of nation critical infrastructure/industries.

Advisory		
Overview		

Synopsys Software Integrity Group staff discovered as a part of the research on IoT devices in the most recent firmware for Shekar Endoscope that an attacker connected to the device WIFI SSID can exploit memory corruption issue and execute remote code on the device. This device acts as an Endoscope camera that allows its users to use it in various industrial systems and settings, car garages, and also in some cases in the medical clinics to get access to areas that are difficult for a human being to reach. Any breach of this system can allow an attacker to get access to video feed and pictures viewed by that user and might allow them to get a foot hold in air gapped networks especially in case of nation critical infrastructure/industries.

# **Critical Severity Rating**

Using CVSS3, it has vector CVSS:3.0/AV:N/AC:L/PR:N/UI:N/S:U/C:H/I:H/A:H/E:H/RL:U/RC:C/CR:H/IR:H/AR:H/MAV:N/MAC:L/MPR:N/MUI:N/MS:U/MC:H/MI:H/MA:H

#### **Base Metrics**

- Access Vector (AV): Network (N):
- Attack Complexity (AC): Low (L):
- Privileges Required (PR): None (N):
- User Interaction (UI): None (N):
- Scope (S): Unchanged (U):
- Confidentiality Impact (C): High (H)

- Integrity Impact (I): High (H)
- Availability Impact (A): High (H)
- Resulting base score: 9.8 (High)

# **Temporal Metrics**

- Exploit Code Maturity: Functional (F)
- Remediation Level (RL): Unavailable (U).
- Report Confidence (RC): Confirmed (C).
- Resulting temporal score: 9.8 (High).

#### **Environmental Metrics**

- Confidentiality Requirement (CR): High (H)
- Integrity Requirement (IR): High (H)
- Availability Requirement (AR): High (H)
- Resulting environmental score: 9.8 (High).

The final score is thus 9.8 (Critical).

#### **Vulnerable Versions**

\_\_\_\_\_\_

All versions of Shekar endoscope camera up to the latest firmware contain the vulnerability. Also in addition since the devices share similar code, based on just static firmware analysis, it seems that other devices manufactured by the same manufacturer up to the latest version should be vulnerable as well.

#### **Steps to Reproduce**

\_\_\_\_\_\_

- 1) Connect to the device's wifi SSID PLX\_Camera:12345678
- 2) Now use the python code below and this should reboot the system

#### import socket

UDP\_IP = "192.168.10.123"

**UDP PORT = 50000** 

# Below will change the wifi name and cause a memory corruption issue

 $MESSAGE = "SETCMD" + "\x01\x00\x00\x00" #Header$ 

MESSAGE +=" $\x01\x00\x19\x00$ " #Index number is 1 which is change wifi name and length of the payload

MESSAGE +="AAAAAAAAAAAAAAAAAAA" # 21 characters before we can overwrite the \$ra value

MESSAGE +=" $\times$ E4 $\times$ A1 $\times$ 40 $\times$ 00" #0x0040A1E4 This is the \$RA value which is going in \$PC print "UDP target IP:", UDP\_IP

# **Vulnerability Description**

-----

Recently it was discovered as a part of the research on IoT devices in the most recent firmware for Shekar Endoscope that an attacker connected to the device WIFI SSID can exploit memory corruption issue and execute remote code on the device. This device acts as an Endoscope camera that allows its users to use it in various industrial systems and settings, car garages, and also in some cases in the medical clinics to get access to areas that are difficult for a human being to reach. Any breach of this system can allow an attacker to get access to video feed and pictures viewed by that user and might allow them to get a foot hold in air gapped networks especially in case of nation critical infrastructure/industries.

The firmware contains binary uvc\_stream that is the UDP daemon which is responsible for handling all the UDP requests that the device receives. The client application sends a UDP request to change the wifi name which contains the following format:

"SETCMD0001+0001+[2 byte length of wifiname]+[Wifiname]

This request is handled by "control\_Dev\_thread" function which at address "0x00409AE0" compares the incoming request and determines if the 10<sup>th</sup> byte is 01 and if it is then it redirects to 0x0040A74C which calls the function "setwifiname"

The function "setwifiname" uses a memcpy function but uses the length of the payload obtained by using strlen function as the third parameter which is the number of bytes to copy and this allows an attacker to overflow the function and control the \$PC value.

```
.groor secwifinane
setWiFiName:
var_30= -0x30
var_28= -0x28
var_19= -0x19
var_8= -8
var_4= -4
         $gp, 0x577E4
1i
addu
         $gp, $t9
         $sp, -0x40
addiu
         $ra, 0x40+var_4($sp)
         $50, 0x40+var_8($5p)
$gp, 0x40+var_30($5p)
SW
SW
         $t9, memset
         $s0, $a0
move
1i
         $a1, 0xFF
1i
         $a2, 0x1F
jalr
         $t9 ; nemset
addiu
         $a0, $sp, 0x40+var_28
         $gp, 0x40+var_30($sp)
1υ
nop
         $t9, strlen
1a
nop
         $t9 ; strlen
jalr
move
         $a0, $s0
         $gp, 0x40+var_30($sp)
lu
move
         $a1, $s0
         $t9, memcpy
addiu
         $a0, $sp, 0x40+var_19
jalr
         $t9 ; memcpy
         $a2, $v0
move
         $qp. 0x40+var 30($sp)
10
```

#### **Exploitation**

\_\_\_\_\_\_

All an attacker has to do is connect to the camera's SSID with the credentials and then exploit the memory corruption using something similar to the Python code provided in steps to reproduce .

### **Vulnerability discovery**

------

The vulnerability was discovered simply by manual security assessment and reverse enginerring of the binary uvc\_stream on the device.

#### Contact

......

Direct questions to Mandar Satam Sr. Sec Researcher Synopsys SIG, <a href="mailto:satam@synopsys.com">satam@synopsys.com</a>

# Remediation

The identified issue can be resolved by changing the checking the length of the Wifiname and ensuring that it is less than 25 characters

5) SIG-EXT-06-2017-05 (Memory corruption in SetWifiPassword leads to code excution) -- CVE-2017-10724

Introduction			

Recently it was discovered as a part of the research on IoT devices in the most recent firmware for Shekar Endoscope that an attacker connected to the device WIFI's can exploit memory corruption issue and execute remote code on the device. This device acts as an Endoscope camera that allows its users to use it in various industrial systems and settings, car garages, and also in some cases in the medical clinics to get access to areas that are difficult for a human being to reach. Any breach of this system can allow an attacker to get access to video feed and pictures viewed by that user and might allow them to get a foot hold in air gapped networks especially in case of nation critical infrastructure/industries.

Advisory			
Overview	 	 	

Synopsys Software Integrity Group staff discovered as a part of the research on IoT devices in the most recent firmware for Shekar Endoscope that an attacker connected to the device WIFI SSID can exploit memory corruption issue and execute remote code on the device. This device acts as an Endoscope camera that allows its users to use it in various industrial systems and settings, car garages, and also in some cases in the medical clinics to get access to areas that are difficult for a human being to reach. Any breach of this system can allow an attacker to get access to video feed and pictures viewed by that user and might allow them to get a foot hold in air gapped networks especially in case of nation critical infrastructure/industries.

#### **Critical Severity Rating**

Using CVSS3, it has vector CVSS:3.0/AV:N/AC:L/PR:N/UI:N/S:U/C:H/I:H/A:H/E:H/RL:U/RC:C/CR:H/IR:H/AR:H/MAV:N/MAC:L/MPR:N/MUI:N/MS:U/MC:H/MI:H/MA:H

#### **Base Metrics**

- Access Vector (AV): Network (N):
- Attack Complexity (AC): Low (L):
- Privileges Required (PR): None (N):
- User Interaction (UI): None (N):
- Scope (S): Unchanged (U):
- Confidentiality Impact (C): High (H)
- Integrity Impact (I): High (H)
- Availability Impact (A): High (H)
- Resulting base score: 9.8 (High)

### **Temporal Metrics**

- Exploit Code Maturity: Functional (F)
- Remediation Level (RL): Unavailable (U).
- Report Confidence (RC): Confirmed (C).
- Resulting temporal score: 9.8 (High).

#### **Environmental Metrics**

- Confidentiality Requirement (CR): High (H)
- Integrity Requirement (IR): High (H)
- Availability Requirement (AR): High (H)
- Resulting environmental score: 9.8 (High).

The final score is thus 9.8 (Critical).

# **Vulnerable Versions**

\_\_\_\_\_

All versions of Shekar endoscope camera up to the latest firmware contain the vulnerability. Also in addition since the devices share similar code, based on just static firmware analysis, it seems that other devices manufactured by the same manufacturer up to the latest version should be vulnerable as well.

# **Steps to Reproduce**

\_\_\_\_\_\_

- 1) Connect to the device's wifi SSID PLX\_Camera:12345678
- 2) Now use the python code below and this should reboot the system

# import socket

```
UDP_IP = "192.168.10.123"

UDP_PORT = 50000

# Below will change the wifi name and cause a memory corruption issue
```

# **Vulnerability Description**

\_\_\_\_\_

Recently it was discovered as a part of the research on IoT devices in the most recent firmware for Shekar Endoscope that an attacker connected to the device WIFI SSID can exploit memory corruption issue and execute remote code on the device. This device acts as an Endoscope camera that allows its users to use it in various industrial systems and settings, car garages, and also in some cases in the medical clinics to get access to areas that are difficult for a human being to reach. Any breach of this system can allow an attacker to get access to video feed and pictures viewed by that user and might allow them to get a foot hold in air gapped networks especially in case of nation critical infrastructure/industries.

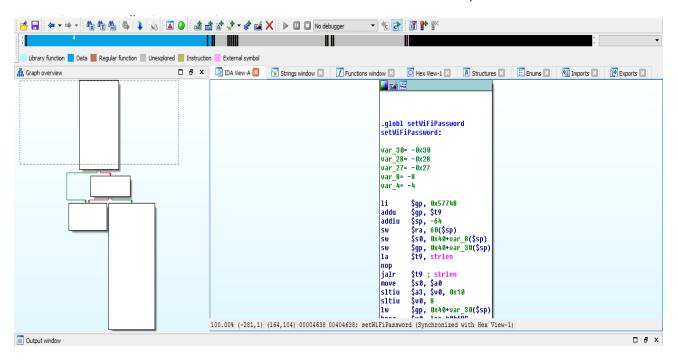
The firmware contains binary uvc\_stream that is the UDP daemon which is responsible for handling all the UDP requests that the device receives. The client application sends a UDP request to change the wifi name which contains the following format:

"SETCMD0001+0002+[2 byte length of wifipassword]+[Wifipassword]

This request is handled by "control\_Dev\_thread" function which at address "0x00409AE4" compares the incoming request and determines if the 10<sup>th</sup> byte is 02 and if it is then it redirects to 0x0040A7D8which calls the function "setwifipassword"

```
.text:0040A784
                                                                       0xC90+var_C68+1($sp)
                                                               $v0, 0x090*var_C68*1($$p)
$v1, 0x090*var_C68*1($$p)
$a1, 0x090*var_C68*1($$p)
$a2, 0x090*var_C68*1($$p)
$v0, 0x090*var_C62*($$p)
$v1, 0x090*var_C66*2($$p)
$a1, 0x090*var_C66*2($$p)
$a2, 0x090*var_C5*($$p)
$a2, 0x090*var_C5*($$p)
.text:00400788
                                                  101
.text:0040A78C
                                                  101
.text:0040A794
.text:0040A798
text:0040A79C
.text:0040A7A4
                                                  1wr
.text:0040A7A8
.text:0040A7AC
                                                  lwr
srl
                                                               $t4, 0xC90+var_-00000C7C var_C7C:
$v0, 8 -00000C78 var_C78:
                                                                                                                                    .word ?
                                                                                                                                   .word ?
.byte ?
.byte ?
.byte ?
.byte ?
                                                                                          -00000C78 var_C78:
-00000C74
                                                  srl
srl
                                                               $u1, 16
$a1, 24
.text:0040A7B0
.text:0040A7B4
                                                              000000073
                                                                                                                                                 # undefined
.text:0040A7BC
                                                  la
sb
                                                                                                                                                  # undefined
.text:0040A7C4
                                                  sb
sb
                                                                                                                                    .word ?
.text:0040A7CC
                                                  sb
.text:0040A7D0
.text:0040A7D4
                                                  sb
                                                  jalr
sw
lw
 text: 88488708
.text:0040A7DC
                                                               $gp, 0xC90+var_u
$v0, loc_40A760
.text:0040A7E0
.text:0040A7E4
.text:0040A7E8
0000A7D8 0040A7D8: control_Dev_thread+1928 (Synchronized with Hex View-1)
```

The function "setwifipassword" uses a memcpy function but uses the length of the payload obtained by using strlen function as the third parameter which is the number of bytes to copy and this allows an attacker to overflow the function and control the \$PC value.



#### **Exploitation**

\_\_\_\_\_\_

All an attacker has to do is connect to the camera's SSID with the credentials and then exploit the memory corruption using something similar to the Python code provided in steps to reproduce.

# **Vulnerability discovery**

	The vulnerability was discovered simply by manual security assessment and reverse enginerring of the binary uvc_stream on the device.  Contact				
	Direct questions to Mandar Satam Sr. Sec Researcher Synopsys SIG, <a href="mailto:satam@synopsys.com">satam@synopsys.com</a> Remediation				
	The identified issue can be resolved by changing the checking the length of the Wifipassword and ensuring that it is less than 35 characters				
6)	SIG-EXT-06-2017-05 (Local memory corruption in Desktop application in SendChangePass) CVE-2017-10722				
	Introduction				
	Recently it was discovered as a part of the research on IoT devices in the most recent firmware for Shekar Endoscope that the desktop application used to connect to the device suffers from a stack overflow if more than 26 characters are passed to it as the Wifi password. This application is installed on the device and an attacker who can provide the right payload can execute code on the user's system directly. Any breach of this system can allow an attacker to get access to a the data that the user has access too.  Advisory				
	Overview				

Synopsys Software Integrity Group staff discovered as a part of the research on IoT devices in the most recent firmware for Shekar Endoscope that the desktop application used to connect to the device suffers from a stack overflow if more than 26 characters are passed to it as the Wifi password. This application is installed on the device and an attacker who can provide the right payload can execute code on the user's system directly. Any breach of this system can allow an attacker to get access to all the data that the user has access too.

# **High Severity Rating**

Using CVSS3, it has vector CVSS:3.0/AV:L/AC:L/PR:L/UI:N/S:U/C:H/I:H/A:H/E:P/RL:U/RC:R/CR:H/IR:H/AR:H/MAV:L/MAC:L/MPR:L/MUI:N/MS:U/MC:H/MI:H/MA:H

#### **Base Metrics**

- Access Vector (AV): Local (L):
- Attack Complexity (AC): Low (L):
- Privileges Required (PR): Low (L):
- User Interaction (UI): None (N):
- Scope (S): Unchanged (U):
- Confidentiality Impact (C): High (H)
- Integrity Impact (I): High (H)
- Availability Impact (A): High (H)
- Resulting base score: 7.8 (High)

# **Temporal Metrics**

- Exploit Code Maturity: POC (P)
- Remediation Level (RL): Unavailable (U).
- Report Confidence (RC): Confirmed (C).
- Resulting temporal score: 7.1 (High).

#### **Environmental Metrics**

- Confidentiality Requirement (CR): High (H)
- Integrity Requirement (IR): High (H)
- Availability Requirement (AR): High (H)
- Resulting environmental score: 7.1 (High).

The final score is thus 7.4 (High).

# **Vulnerable Versions**

\_\_\_\_\_\_

All versions of Shekar endoscope camera's desktop application WifiView up to the latest firmware contain the vulnerability. Also in addition since the devices share similar code, based on just static firmware analysis, it seems that other devices manufactured by the same manufacturer up to the latest version should be vulnerable as well.

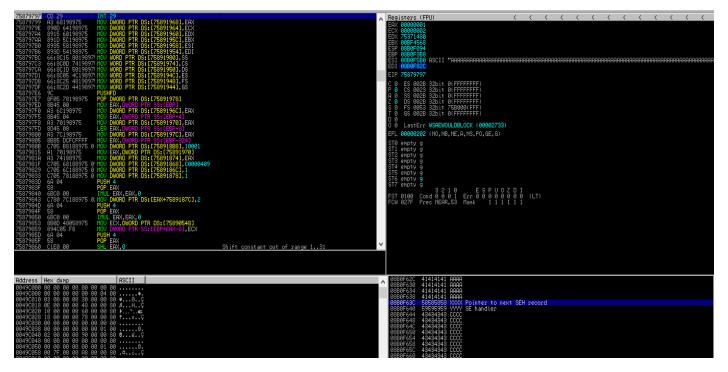
# **Steps to Reproduce**

\_\_\_\_\_

- 1) Click on WifiView application installed on desktop and click on settings button at the bottom right
- 2) Now use the python code below and this should reboot the system

# print "A"\*538 +"B"\*92 "XXXX"+"YYYY" + "C"\*500

- 3) Use the value generated and copy it in password text box and click Password button
- 4) Observe that the application crashes
- 5) If a debugger is attached to the process before crashing it can be observed that the SEH chain is overrun with values XXXX and YYYY which land later into EIP and allow an attacker to execute code

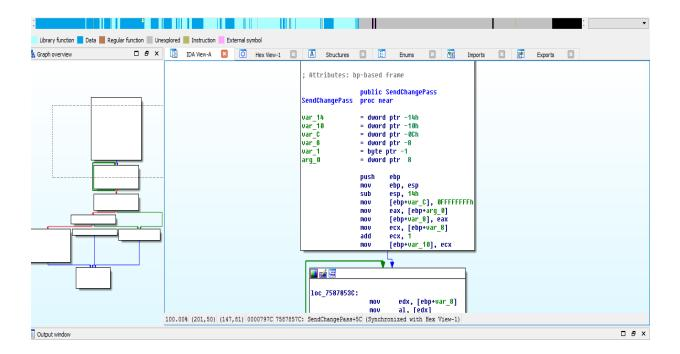


# **Vulnerability Description**

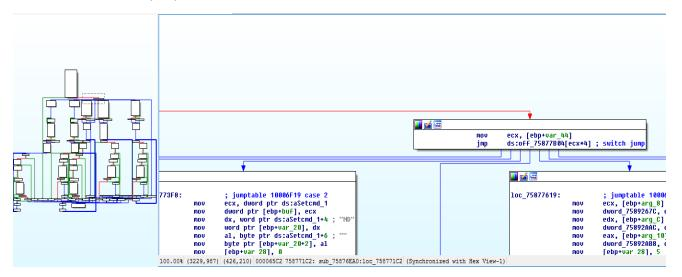
------

Recently it was discovered as a part of the research on IoT devices in the most recent firmware for Shekar Endoscope that the desktop application used to connect to the device suffers from a stack overflow if more than 26 characters are passed to it as the Wifi password. This application is installed on the device and an attacker who can provide the right payload can execute code on the user's system directly. Any breach of this system can allow an attacker to get access to all the data that the user has access too.

The application uses a dynamic link library(DLL) called "avilib.dll" which is used by the application to send binary packets to the device that allow to control the device. One such action that the DLL provides is change password in the function "sendchangepass" which allows a user to change the wifi password on the device.



This function calls a sub function "sub\_75876EA0" at address 0x7587857C. The function determines which action to execute based on the parameters sent to it. The "sendchangepass" passes the datastring as the second argument which is the password we enter in the textbox and integer 2 as first argument. The rest of the 3 arguments are set to 0. The function "sub\_75876EA0" at address 0x75876F19 uses the first argument received and to determine which block to jump too.



Since the argument passes is 2, it jumps to 0x7587718C and proceeds from there to address 0x758771C2 which calculates the length of the data string passed as the first parameter.

```
loc_758771C2:

mov eax, [ebp+var_40]

mov c1, [eax]

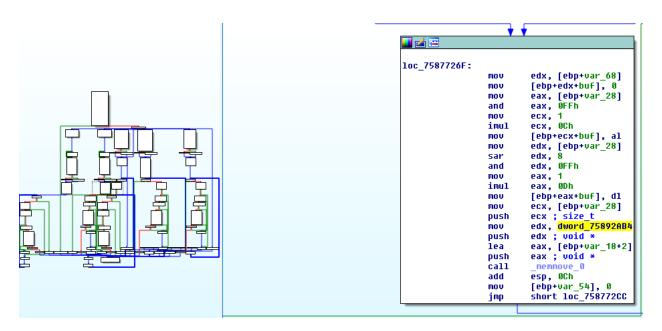
mov [ebp-53], c1

add [ebp+var_40], 1

cmp [ebp+var_35], 0

jnz short loc_758771C2
```

This length and the first argument are then passed to the address 0x7587726F which calls a memmove function which uses a stack address as the destination where the password typed by us is passed as the source and length calculated above is passed as the number of bytes to copy which leads to a stack overflow.



# **Exploitation**

\_\_\_\_\_\_

In this case an attacker needs to have already an access to the user's system. This exploit would then be used to possibly elevate an attacker's privileges on the system.

# **Vulnerability discovery**

\_\_\_\_\_

of the binary avilib.dll on the device.
Contact
Direct questions to Mandar Satam Sr. Sec Researcher Synopsys SIG, <a href="mailto:satam@synopsys.com">satam@synopsys.com</a>
Remediation
The identified issue can be resolved by changing the checking the length of the Wifipassword
and ensuring that it is less than 26 characters

The vulnerability was discovered simply by manual security assessment and reverse enginerring

# 7) SIG-EXT-06-2017-05 (Local memory corruption in Desktop application in SendChangeName) -- CVE-2017-10720

Introduction			

Recently it was discovered as a part of the research on IoT devices in the most recent firmware for Shekar Endoscope that the desktop application used to connect to the device suffers from a stack overflow if more than 26 characters are passed to it as the Wifi name. This application is installed on the device and an attacker who can provide the right payload can execute code on the user's system directly. Any breach of this system can allow an attacker to get access to all the data that the user has access too.

Advisory	
Overview	

Synopsys Software Integrity Group staff discovered as a part of the research on IoT devices in the most recent firmware for Shekar Endoscope that the desktop application used to connect to the device suffers from a stack overflow if more than 26 characters are passed to it as the Wifi name. This application is installed on the device and an attacker who can provide the right payload can execute code on the user's system directly. Any breach of this system can allow an attacker to get access to all the data that the user has access too.

# **High Severity Rating**

Using CVSS3, it has vector CVSS:3.0/AV:L/AC:L/PR:L/UI:N/S:U/C:H/I:H/A:H/E:P/RL:U/RC:R/CR:H/IR:H/AR:H/MAV:L/MAC:L/MPR:L/MUI:N/MS:U/MC:H/MI:H/MA:H

#### **Base Metrics**

- Access Vector (AV): Local (L):
- Attack Complexity (AC): Low (L):
- Privileges Required (PR): Low (L):
- User Interaction (UI): None (N):
- Scope (S): Unchanged (U):
- Confidentiality Impact (C): High (H)
- Integrity Impact (I): High (H)
- Availability Impact (A): High (H)
- Resulting base score: 7.8 (High)

# **Temporal Metrics**

- Exploit Code Maturity: POC (P)
- Remediation Level (RL): Unavailable (U).
- Report Confidence (RC): Confirmed (C).
- Resulting temporal score: 7.1 (High).

#### **Environmental Metrics**

- Confidentiality Requirement (CR): High (H)
- Integrity Requirement (IR): High (H)
- Availability Requirement (AR): High (H)
- Resulting environmental score: 7.1 (High).

The final score is thus 7.4 (High).

#### **Vulnerable Versions**

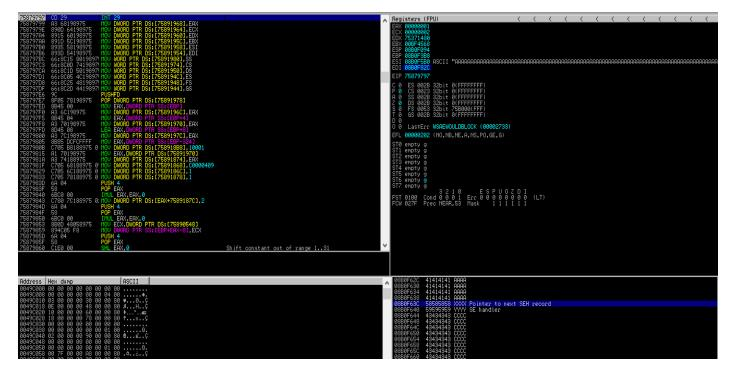
-----

All versions of Shekar endoscope camera's desktop application WifiView up to the latest firmware contain the vulnerability. Also in addition since the devices share similar code, based on just static firmware analysis, it seems that other devices manufactured by the same manufacturer up to the latest version should be vulnerable as well.

#### **Steps to Reproduce**

\_\_\_\_\_\_

- 1) Click on WifiView application installed on desktop and click on settings button at the bottom right
- 2) Now use the python code below and this should reboot the system print "A"\*538 +"B"\*92 "XXXX"+"YYYY" + "C"\*500
- 3) Use the value generated and copy it in Wifi name text box and click WifiName button
- 4) Observe that the application crashes
- 5) If a debugger is attached to the process before crashing it can be observed that the SEH chain is overrun with values XXXX and YYYY which land later into EIP and allow an attacker to execute code

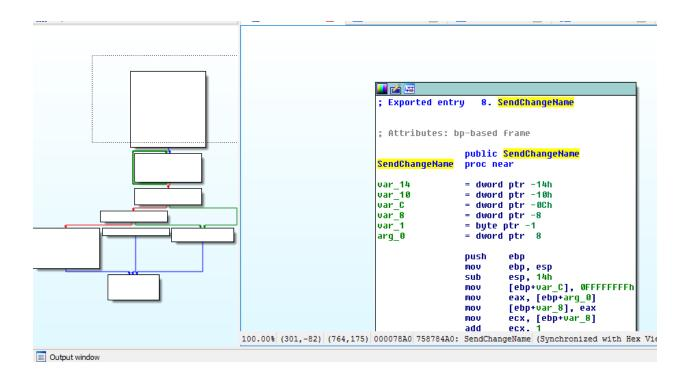


# **Vulnerability Description**

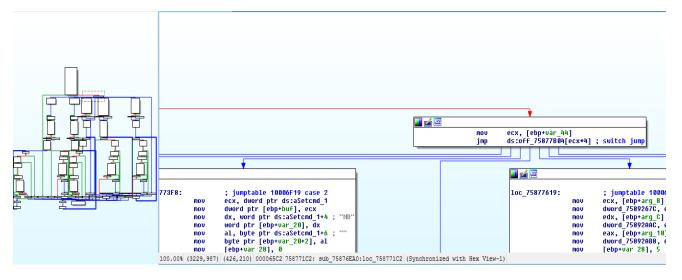
-----

Recently it was discovered as a part of the research on IoT devices in the most recent firmware for Shekar Endoscope that the desktop application used to connect to the device suffers from a stack overflow if more than 26 characters are passed to it as the Wifi name. This application is installed on the device and an attacker who can provide the right payload can execute code on the user's system directly. Any breach of this system can allow an attacker to get access to all the data that the user has access too.

The application uses a dynamic link library(DLL) called "avilib.dll" which is used by the application to send binary packets to the device that allow to control the device. One such action that the DLL provides is change password in the function "sendchangename" which allows a user to change the wifi name on the device.



This function calls a sub function "sub\_75876EA0" at address 0x758784F8. The function determines which action to execute based on the parameters sent to it. The "sendchangename" passes the datastring as the second argument which is the name we enter in the textbox and integer 1 as first argument. The rest of the 3 arguments are set to 0. The function "sub\_75876EA0" at address 0x75876F19 uses the first argument received and to determine which block to jump too.



Since the argument passes is 1, it jumps to 0x75876F20 and proceeds from there to address 0x75876F56 which calculates the length of the data string passed as the first parameter.

```
loc_75876F56:

mov edx, [ebp+var_3C]

mov al, [edx]

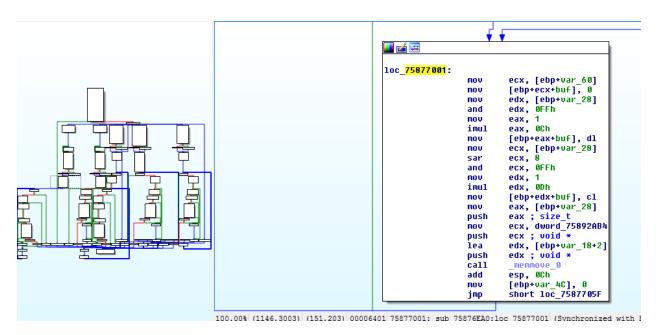
mov [ebp-54], al

add dword ptr [ebp-60], 1

cmp [ebp+var_36], 0

jnz short loc_75876F56
```

This length and the first argument are then passed to the address 0x75877001 which calls the memmove function which uses a stack address as the destination where the password typed by us is passed as the source and length calculated above is passed as the number of bytes to copy which leads to a stack overflow.



# **Exploitation**

------

In this case an attacker needs to have already an access to the user's system. This exploit would then be used to possibly elevate an attacker's privileges on the system.

# **Vulnerability discovery**

\_\_\_\_\_

of the binary avilib.dll on the device.
Contact
Direct questions to Mandar Satam Sr. Sec Researcher Synopsys SIG, <a href="mailto:satam@synopsys.com">satam@synopsys.com</a>
Remediation
The identified issue can be resolved by changing the checking the length of the Wifi name and
ensuring that it is less than 26 characters

The vulnerability was discovered simply by manual security assessment and reverse engineering